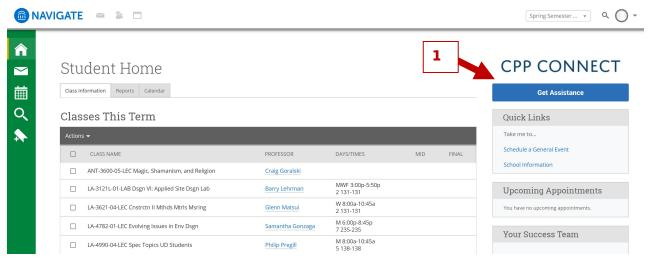


Viewing ENV Student Success Center's Drop-In or Appointment Availability

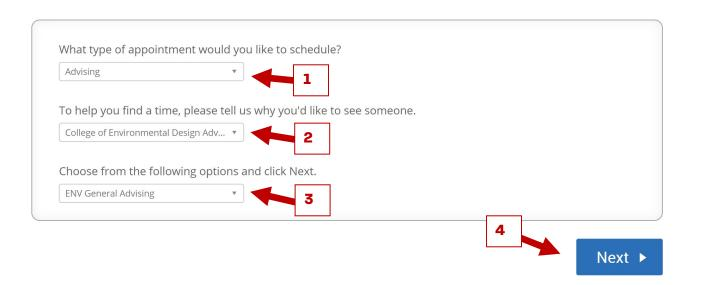
Access CPP Connect at www.cpp.edu/studentsuccess/cppconnect

Click on the Login Link on the CPP Connect webpage, and log in using your BroncoName and Password.

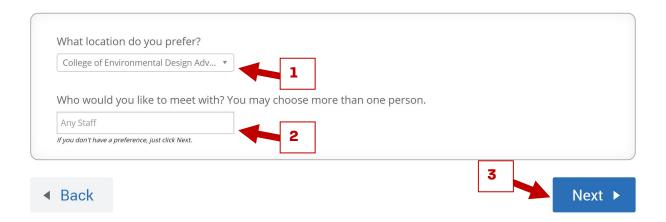
Click on the Get Assistance button on the righthand side of the page (1).



Select Advising from the dropdown menu (1). Then, select **College of Environmental Design Advising** (2). Then, select the reason you would like to meet with someone (3). Then, click on Next (4).



Next, confirm your location ENV Advising Center (virtual/off-camps)" (1). Then, select a staff member. You may be able to select a staff member or Any Staff if you don't have a preference (2). Click on Next (3).



ENV advising center offers drop-in times, you will see them posted.

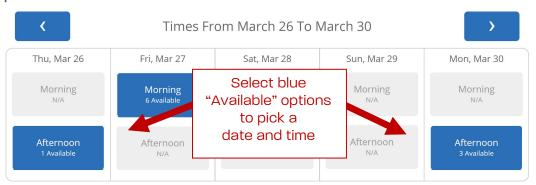


Available Walk-in Times

ENV advising center offers appointments, you will be able to click on the times to select one that works for you.

Schedule Appointment

◆ Back



Home